

## **LIGHT SOLDIER ADJUSTABLE Ø90**

Number of heads

**Mounting** Ceiling recessed

LED Array DC 500 mA 9,2W 893 lm 2700K CRI 90

Luminaire luminous flux See reference number

**Environment** Indoor

## **OPTICAL**

Aiming Adjustable
Light distribution symmetry Symmetric
Beam angle 26° Medium

### **ELECTRICAL**

Transformer availability Separate item
Transformer mounting Remote

Transformer type Electronic, Electronic dimmable, Electronic dimmable


I-10V, Electronic dimmable dali

Emergency Without Insulation class III

#### **PHYSICAL**

Cutout diameter (mm)85Diameter (mm)90Recessed depth (mm)72

Construction material Aluminium Weight (kg) 0,20

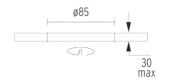


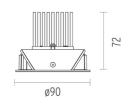


**Light Soldier Adjustable Ø90** designed by FLOS Architectural

Embedded luminaire for LED light source. Power supply not included.

03.4332.30A - 516lm White
03.4332.02A - 516lm Grey
03.4332.14A - 516lm Black





## **CERTIFICATIONS**















Flos.architectural@flos.com www.flos.com



## Light Soldier Adjustable Ø90 . Accessories

### **Power Supply**





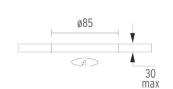


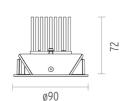


Light Soldier Adjustable Ø90 designed by FLOS Architectural

Embedded luminaire for LED light source. Power supply not included.

03.4332.30A - 516lm	White
03.4332.02A - 516lm	Grey
03.4332.14A - 516lm	Black





## 60.8650

# **Constant Current Power** Supply for LED. 20W / 500 mA

Non dimmable continuous current power supply 220/240V - 50/60Hz. (110V = 12W)

Maximum lenght of 1.5 mm2 secundary conductor (m): 50

Maximum lenght of 2.5 mm2 secundary conductor (m): 50



#### **Constant Current Power** Supply for LED. 32W

Continuous current power supply of 32W, 230/240V - 50/60Hz with power current selected through adjustable 350/500/700 mA switch by trailing and leading edge dimming or push dimming.

Maximum lenght of 1.5 mm2 secundary conductor (m): 10

Maximum lenght of 2.5 mm2 secundary conductor (m): 15

# **Constant Current Power** Supply for LED. 25W

60.8533

Continuous current power supply of 25W, 120-240V - 50/60Hz with power current selected through adjustable 350/500/700mA 1-10V switch or push dimming.

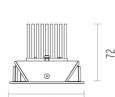
Maximum lenght of 1.5 mm2 secundary conductor (m): 10

Maximum lenght of 2.5 mm<sup>2</sup> secundary conductor (m): 15









## 60.8485

## **Constant Current Power** Supply for LED. 24W

Constant voltage supply source of 24W, 240V - 50/60Hz with adjustable Dali 500 mA supply voltage.

Maximum lenght of 1.5 mm2 secundary conductor (m): 10

Maximum lenght of 2.5 mm2 secundary conductor (m): 15

## 60.8697

### **Constant Current Power** Supply for LED. II/32W

Remote multicurrent electronic driver for LED. 11/32W, 250-1000 mA, 220/240V,

Maximum lenght of 1.5 mm2 secundary conductor (m): 20

Maximum lenght of 2.5 mm2 secundary conductor (m): 50

# 60.8847

### **Constant Current Power** Supply for LED. 10-20W

Continuous current power supply of 10-20W, 110/240V - 50/60Hz with power current selected through adjustable 250/350/400/450/500/ 550/600/700 mA Dali switch. (Johnny 120 with accessories max 450 mA)

Maximum lenght of 1.5 mm<sup>2</sup> secundary conductor (m): 10

Maximum lenght of 2.5 mm2 secundary conductor (m): 15

#### **CERTIFICATIONS**















Flos.architectural@flos.com www.flos.com



## Light Soldier Adjustable Ø90 . Lamps



**LED Array** 

Lamp category:

LED

Socket:

Special base

Lamp type:

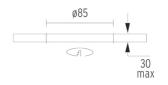
LED Array

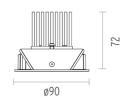


**Light Soldier Adjustable Ø90** designed by FLOS Architectural

Embedded luminaire for LED light source. Power supply not included.

03.4332.30A - 516lm White
03.4332.02A - 516lm Grey
03.4332.14A - 516lm Black





## **CERTIFICATIONS**













IP 20

Flos.architectural@flos.com www.flos.com