

LIGHT SOLDIER FIXED Ø75

Number of heads

Mounting Ceiling recessed

LED Array DC 500 mA 9,2W 810 lm 3000K CRI 90

Luminaire luminous flux See reference number

Environment Indoor

OPTICAL

Aiming Fixed
Light distribution symmetry Symmetric
Beam angle 18° Spot

ELECTRICAL

Transformer availability Separate item
Transformer mounting Remote

Transformer type Electronic, Electronic dimmable, Electronic dimmable


I-10V, Electronic dimmable dali

Emergency Without Insulation class III

PHYSICAL

Cutout diameter (mm)70Diameter (mm)75Recessed depth (mm)72

Construction material Aluminium Weight (kg) 0,15

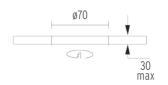


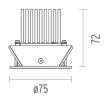


Light Soldier Fixed Ø75 designed by FLOS Architectural

Embedded luminaire for LED light source. Power supply not included.

03.4300.30B - 698lm White 03.4300.02B - 698lm Grey 03.4300.14B - 698lm Black





CERTIFICATIONS













Flos.architectural@flos.com www.flos.com



Light Soldier Fixed Ø75. Accessories

Power Supply









Constant Current Power

Supply for LED. 20W / 500 mA Non dimmable continuous current power supply 220/240V - 50/60Hz. (110V = 12W)

Maximum lenght of 1.5 mm2 secundary conductor (m): 50

Maximum lenght of 2.5 mm2 secundary conductor (m): 50

60.8534

Constant Current Power Supply for LED. 32W

Continuous current power supply of 32W, 230/240V - 50/60Hz with power current selected through adjustable 350/500/700 mA switch by trailing and leading edge dimming or push dimming.

Maximum lenght of 1.5 mm2 secundary conductor (m): 10

Maximum lenght of 2.5 mm2 secundary conductor (m): 15

60.8533

Constant Current Power Supply for LED. 25W

Continuous current power supply of 25W, 120-240V - 50/60Hz with power current selected through adjustable 350/500/700mA 1-10V switch or push dimming.

Maximum lenght of 1.5 mm2 secundary conductor (m): 10

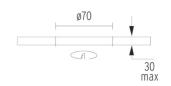
Maximum lenght of 2.5 mm² secundary conductor (m): 15



Light Soldier Fixed Ø75 designed by FLOS Architectural

Embedded luminaire for LED light source. Power supply not included.

03.4300.30B - 698lm White 03.4300.02B - 698lm Grey 03.4300.14B - 698lm Black















60.8485

Constant Current Power Supply for LED. 24W

Constant voltage supply source of 24W, 240V - 50/60Hz with adjustable Dali 500 mA supply voltage.

Maximum lenght of 1.5 mm2 secundary conductor (m): 10

Maximum lenght of 2.5 mm2 secundary conductor (m): 15

60.8697

Constant Current Power Supply for LED. II/32W

Remote multicurrent electronic driver for LED. 11/32W, 250-1000 mA, 220/240V,

Maximum lenght of 1.5 mm2 secundary conductor (m): 20

Maximum lenght of 2.5 mm2 secundary conductor (m): 50

60.8847

Constant Current Power Supply for LED. 10-20W

Continuous current power supply of 10-20W, 110/240V - 50/60Hz with power current selected through adjustable 250/350/400/450/500/ 550/600/700 mA Dali switch. (Johnny 120 with accessories max 450 mA)

Maximum lenght of 1.5 mm² secundary conductor (m): 10

Maximum lenght of 2.5 mm2 secundary conductor (m): 15

CERTIFICATIONS





ΙP

20





Flos.architectural@flos.com www.flos.com



Light Soldier Fixed Ø75 . Lamps



LED Array

Lamp category:

LED

Socket:

Special base

Lamp type:

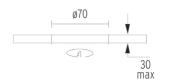
LED Array

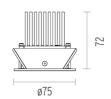


Light Soldier Fixed Ø75 designed by FLOS Architectural

Embedded luminaire for LED light source. Power supply not included.







CERTIFICATIONS











Flos.architectural@flos.com www.flos.com