

LED CURTAIN 150 MM

Number of heads

Mounting Ceiling recessed

Lamps description Power LED 4,4W 525 lm 4000K CRI 90

Luminaire luminous flux See reference number

Voltage (V) 24
Environment Indoor
Notes 3 LEDs

OPTICAL

AimingFixedLight distribution symmetrySymmetricBeam angle12° / 51°

ELECTRICAL


Transformer availability
Separate item
Transformer mounting
Remote
Transformer type
Electronic
Emergency
Insulation class
Class III

PHYSICAL

Length (mm) 150

Construction material Extruded aluminum

Weight (kg) 0,30

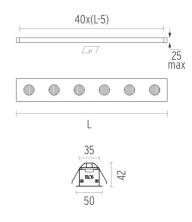




LED Curtain 150 mm designed by FLOS Architectural

Embedded luminaire for direct lighting with LED. Elliptical lens 15°x50° incorporated. Remote transformer not included.

03.3920.30C - 252lm White



CERTIFICATIONS



20







Flos.architectural@flos.com www.flos.com



LED Curtain 150 mm . Accessories

Power Supply







60.8495

Electronic transformer with constant voltage (24V) for LED. 20W Electronic transformer with constant voltage (24V) for LED. 100/240V.

Maximum lenght of 1.5 mm2 secundary conductor (m): 5

60.8496

Electronic transformer with constant voltage (24V) for LED. 60W
Electronic transformer with constant voltage (24V) for LED. 100/240V.

Maximum lenght of 1.5 mm2 secundary conductor (m): 5

60.8497

Electronic transformer with constant voltage (24V) for LED. 100W
Electronic transformer with constant voltage (24V) for LED. 100/240V.

Maximum lenght of 1.5 mm2 secundary conductor (m): 5

Maximum lenght of 2.5 mm2 secundary conductor (m): 10

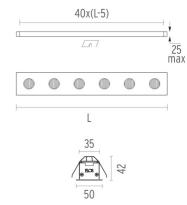


LED Curtain 150 mm designed by FLOS Architectural

Embedded luminaire for direct lighting with LED. Elliptical lens $15^{\circ}x50^{\circ}$ incorporated. Remote transformer not included.

03.3920.30C - 252lm

White







Electronic transformer with constant voltage (24V) for LED. 60W Electronic transformer with constant voltage (24V) for LED. 60W. 100/240V. For independent use.

Maximum lenght of 1.5 mm2 secundary conductor (m): 5

CERTIFICATIONS



ΙP 20







Flos.architectural@flos.com www.flos.com



LED Curtain 150 mm . Accessories

Electrical







06.1032.00

Connection cable L: 100 mm

Connection cable between modules with Tyco fast connection cable.

06.1033.00

Connection cable L: 500 mm

Connection cable between modules with Tyco fast connection cable.

06.1034.00

Power cable L: 500 mm

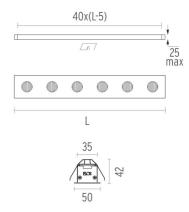
Power cable with Tyco fast connection cable. Maximum supply length 3 metres.



LED Curtain 150 mm designed by FLOS Architectural

Embedded luminaire for direct lighting with LED. Elliptical lens 15°x50° incorporated. Remote transformer not included.

03.3920.30C - 252lm White



Control of the contro

60.8640

Dimmable I-10V Control Unit

Dimmable I-10V control unit with I channel for 24V LED modules. Power supply not included. Max. 120 W - 5A.

CERTIFICATIONS



IP 20







Flos.architectural@flos.com www.flos.com



LED Curtain 150 mm . Lamps



Power LED

Lamp category:

LED

Socket:

Special base


Lamp type:

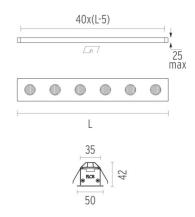
Power LED



LED Curtain 150 mm designed by FLOS Architectural

Embedded luminaire for direct lighting with LED. Elliptical lens 15°x50° incorporated. Remote transformer not included.





CERTIFICATIONS



IP 20







Flos.architectural@flos.com www.flos.com