Item type

Wall lamp

Item name

Deangelo

Attention!

Attention:

Artention:

The electricity supply at the main circuit panel before installing.

Do not connect the electricity supply until your luminaire is fully assembled and installed.

Care instructions:

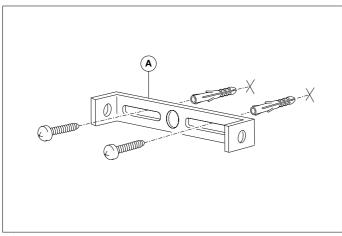
Wipe with a soft cloth, do not use chemicals or abrasive cleaning materials.

Eichholtz B.V.

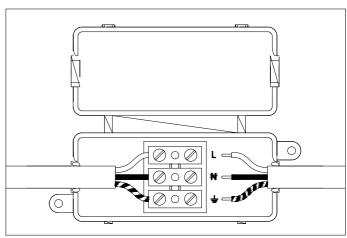
Delfweg 52 2211 VN Noordwijkerhout The Netherlands

- ★ www.eichholtz.com
- service@eichholtz.com
- **L** +31 (0)252 515 850

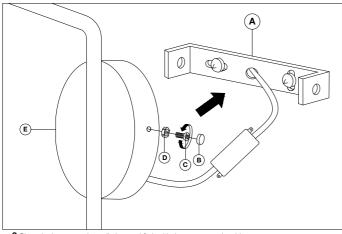




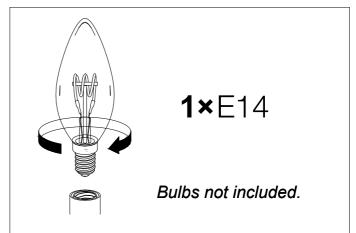
1. Fix the crossbar to the wall by using wall mounting plugs and screws uitable to your wall type.



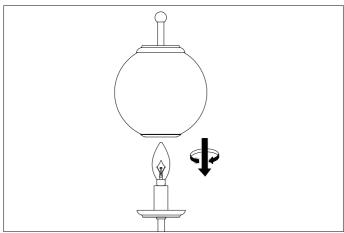
 ${\bf 2.} \ \, {\bf Open the wire connector and connect the 3 wires according to their colours .} \\ {\bf Brown is the live wire, blue is the neutral wire, green/yellow is the earth wire.} \\$



3. Place the lamp over the wall plate and fix it with the screws on the sides.



4. Place the bulb.



5. Place the glass.