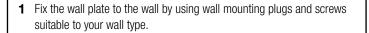
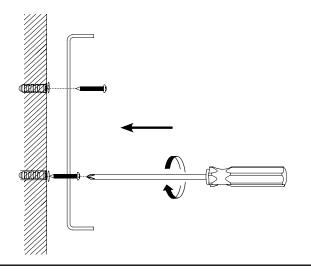


## EICHHOLTZ

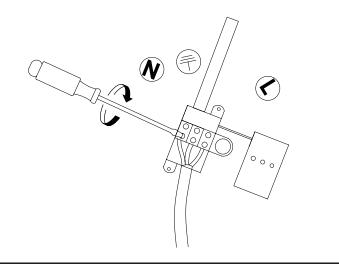
## 112649 WALL LAMP JADE

## ASSEMBLY INSTRUCTION

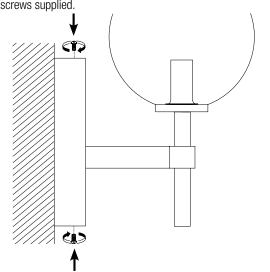




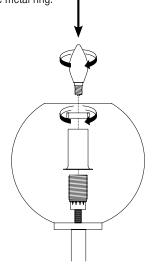
**2** Connect the 3 wires according to their colours. Brown is the live wire, blue is the neutral wire, green/yellow is the earth wire.



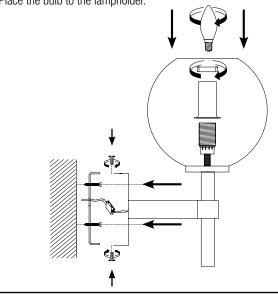
**3** Place the lamp over the wall plate and fix it securely with the screws supplied.



4 Place the glass shade then through the metal tube on the lampholder and fix it with the metal ring.



**5** Place the bulb to the lampholder.



**FINAL** 

