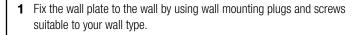
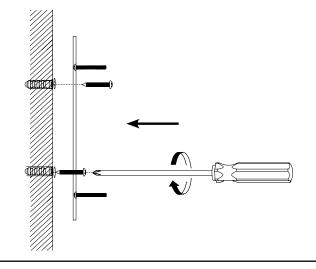


EICHHOLTZ

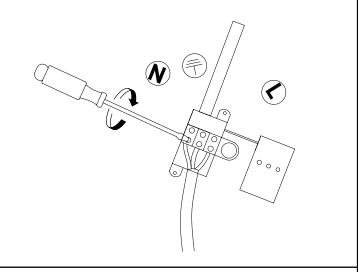
112636 WALL LAMP SORENTO

ASSEMBLY INSTRUCTION

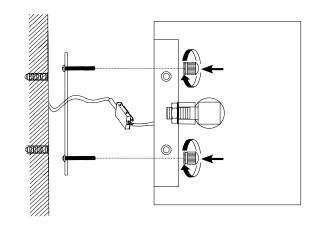




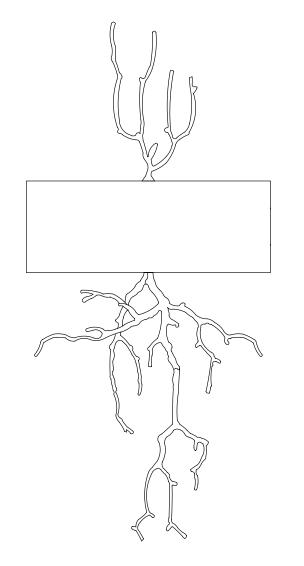
2 Connect the 3 wires according to their colours. Brown is the live wire, blue is the neutral wire, green/yellow is the earth wire.



3 Place the lamp over the wall plate and fix it securely with the screws supplied.



FINAL



4 Place the buls to the lampholder.

