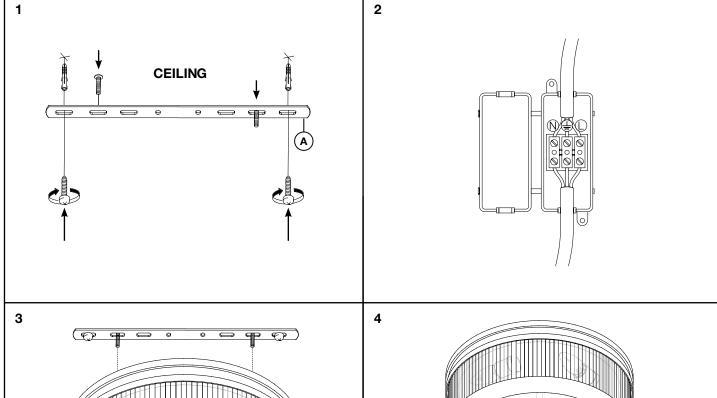
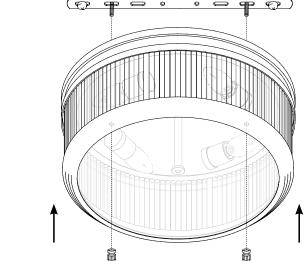


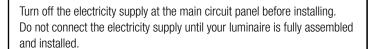
EICHHOLTZ

112414 CEILING LAMP ROUSSEAU

ASSEMBLY INSTRUCTION







Fix the ceiling bracket (A) to the ceiling by using mounting plugs and screws suitable to your ceiling type.

Connect the 3 power wires according to their colours. Brown is the live wire, blue is the neutral wire, green/yellow is the earth wire.

Place the lamp over the ceiling bracket and secured it with two screws.

Place the bulbs.

Place the glass and secure it with finial

