
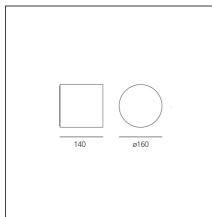


Effetto Round 2 narrow beams Gray/white



IP65 🔲 🚳 🕅

TECHNICAL DRAWINGS



DESIGN BY

Ernesto Gismondi

DESCRIPTION

Light fixture with 1 light beam using monochromatic LED light source caracterized by warm colour temperature (3000K) together with a light-diffusing lens which optimize the optical performance of the beam and establish its width. Designed to create geometric lights of scenic effect, it has 1 narrow beam of 15°. Wall installation. Composed by lighting cap unit and terminal board fixed together by means of locking dowels. Cap in die-cast EN AB-47100 aluminium. Terminal board in reinforced polymer. Watertight gasket in silicone rubber. Locking dowels used outside the fixture in AISI 316 stainless steel. PMMA lens siliconed flush with the cap to obtain the beam angle opening.

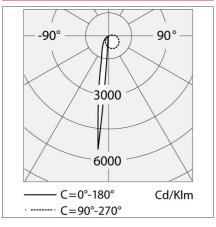
FEATURES				
Article Code: Colour: Installation: Environment:	T42112NW00 Gray/white Wall Outdoor	Material: Series: Area contract:	Aluminum, composite technopolymer, methacrylate Outdoor Urban, Outdoor,	
		Emission:	Residential Indirect	
DIMENSIONS				
Width:	cm 14	Impact Resistance: Glow Wire Test:	IK10 650	
INCLUDED SOURCES				
Category: Number:	LED 1	Color temperature (K): Color Tolerance:	3000K 4SDCM	
Watt: Delivered lumens output (7W Im):357lm	CRI: Efficacy:	80 typ 85lm/W	
Type: Class:	0 A	Service Life:	L70(14K)>81600	
LUMINAIRE				
Power Supply:	Electronic Integra	rated Delivered lumens output (lm):37,6lm		
Watt:	7W	CCT:	3000K	
Voltage:	220V-240V	Efficiency:	100%	
		Efficacy: CRI:	7.05lm/W 80	
Notes				

Wiring to be carried out inside the terminal board by piercing an IP65 membrane grommet suitable for cables with a diameter of 6-13 mm. Painted die-cast aluminium with 3-stage outdoor treatment: nanotechnologies, antioxidant primer, polyester paint. Effective power 2,7W.



PRODUCT CODE: T42112NW00

LIGHT DISTRIBUTION



We reserve the right to change our product specifications. Please visit www.artemide.com for the latest product information