
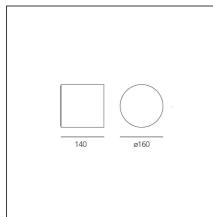


Effetto Round 2 large beams Rust



IP65 🖸 🚳 🕅

TECHNICAL DRAWINGS



DESIGN BY

Ernesto Gismondi

DESCRIPTION

Light fixture with 1 light beam using monochromatic LED light source caracterized by warm colour temperature (3000K) together with a light-diffusing lens which optimize the optical performance of the beam and establish its width. Designed to create geometric lights of scenic effect, it has 1 narrow beam of 15°. Wall installation. Composed by lighting cap unit and terminal board fixed together by means of locking dowels. Cap in die-cast EN AB-47100 aluminium. Terminal board in reinforced polymer. Watertight gasket in silicone rubber. Locking dowels used outside the fixture in AISI 316 stainless steel. PMMA lens siliconed flush with the cap to obtain the beam angle opening.

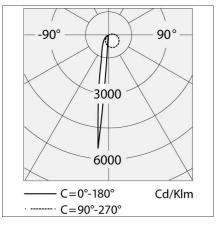
FEATURES				
Article Code: Colour: Installation: Environment:	T42112LW10 Rust Wall Outdoor	Material: Series:	Aluminum, composite technopolymer, methacrylate Outdoor	
		Area contract:	Urban, Outdoor, Residential	
		Emission:	Indirect	
DIMENSIONS				
Width:	cm 14	Impact Resistance: Glow Wire Test:	IK10 650	
INCLUDED SOURCES				
Category:	LED	Color temperature (K):	3000K	
Number:	1	Color Tolerance:	4SDCM	
Watt:	7W	CRI:	80 typ	
Delivered lumens output (lm):357lm Eff		Efficacy:	85lm/W	
Туре:	0	Service Life:	L70(14K)>81600	
Class:	A			
LUMINAIRE				
Power Supply:	Electronic Integrated	Integrated Delivered lumens output (lm):109lm		
Watt:	7W	ССТ:	3000K	
Voltage:	220V-240V	Efficiency:	100%	
		Efficacy:	14.26lm/W	
		CRI:	80	
Notes				

Wiring to be carried out inside the terminal board by piercing an IP65 membrane grommet suitable for cables with a diameter of 6-13 mm. Painted die-cast aluminium with 3-stage outdoor treatment: nanotechnologies, antioxidant primer, polyester paint. Effective power 2,7W.



PRODUCT CODE: T42112LW10

LIGHT DISTRIBUTION



We reserve the right to change our product specifications. Please visit www.artemide.com for the latest product information