SERIP

Liquid Drop Single

REFERENCE AP1428/1



DESCRIPTION

Pure and dazzling, the Liquid collection presents itself intentionally as a dense design. The vast branched pattern surrounds a considerable-sized glass piece just as an embrace of nature, where the movement of the structure tries to reach the fall of a drop of water. Due to the steel cable solution, the Liquid collection is ideal for situations that require some structure and magnificence, achieving a status of lighting sculpture. Ideal for contemporary interiors, framing perfectly in a vertical display.

Finish shown here Metal FO | Glass 10

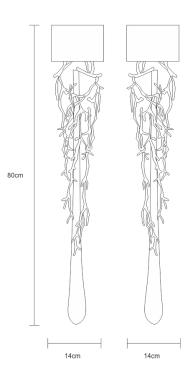
Designed and produced by hand in Portugal.

Serip reserves the right to make changes or improvements at any time it deems useful to guarantee the highest quality standards for its products.

Hand-finished, some variations may occur.

All the glass models are designed by Serip and exclusively handmade produced, establishing a unique and prestigious feature of the glass handwork art. For this reason, there is the possibility of variation in measures, weight, colour and shape represented.

TECHNICAL DRAWING



SERIP

TECHNICAL SPECIFICATIONS

MEASUREMENTS

FIXTURE SIZE & WEIGHT Height 80.00cm / 31.00in Depth 14.00cm / 6.00in Lenght 14.00cm / 6.00in Weight 4.00kg / 9.00lb

PACKAGE SIZE & WEIGHT (m)Package 1/2 0.29m x 0.33m x 1.00m =0.10CBM (in)Package 1/2 0.11in x 0.13in x 0.39in =3.50ft³

CERTIFICATIONS



ELECTRIC FEATURE

Installation Ceilling IP degree IP 20

220-240V 50Hz-60Hz Max Power Consuption 50W Light Sources 1 x GU10 Max 50W

Included Sources Light Sources 1 x GU10 LED 6W Lumens 230lm Kelvin 3000 CRI 90

110-120V 50Hz-60hZ Max Power Consuption 50W Light Sources 1 x GU10 Max 50W

CARE INSTRUCTIONS

Due to the nature of our exquisite hand applied finishes, wipe clean with a soft, dry cloth or static duster must be used to clean the fixture.

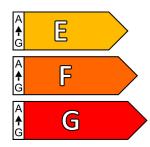
Always avoid the use of harsh chemicals or abrasive cleaners as they may cause damage to the fixture's finish.

Cleaning is limited to the outer surfaces, shades or glass. It is important to ensure that no moisture enters the terminal compartment or reaches any live parts.

As our products are subject to technical modifications, we cannot guarantee, that all information is always up to date. Please contact our <u>technical department</u> with any queries.

ENERGY RATING

This luminaire allows lights sources with energy efficiency class

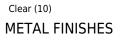


SERIP

OPTIONAL FINISHES

GLASS FINISHES



















Copper (CO)

Silver (FP) Silver/White Patina

ver/White Lead (CH) Patina (FP/PB)

Palladium Black (PR) (PL)

Gold/White Patina (FO/PB)





Talha (TA)

