# **U08**

## **UNDERWATER: CHLORINATED WATER & FRESHWATER**

In-grade | Submersed under water up to 10' (3m) depth.

Underwater/Swimming Pool Certified

CSA - CLASS 3425 09 - Submersible

CSA - CLASS 3425 89 -Submersible - Certified to US Standards







Order	ing Info	rmation						Clear Form
Date :						Quantity:		
Project	:					Note:		
Type:								
Speci	fications	S						
Luminair	<b>e  </b> Examp	ole Code: U08-2-W	/30H-S-MK1	-B-12-S6				
Product U08	Version	CCT & CRI <sup>1</sup>	Aperture	Mounting Kit <sup>2</sup> (optional)	Flange & Back Box <sup>3</sup>	Lead Length 4	Trim Finish	
	1 1W 2 2W	W22H 2200K 90+ W27H 2700K 90+ W30H 3000K 90+ W35H 3500K 90+	S single D double	MK1 vertical surface	B back box F flange only	15 15' (4572mm) X custom	S6 stainless steel 316	
System	Compon	ents (Ordered Se	parately)					
Pool-ce	rtified pov	ver supply :					* Consult MP Lighting Website or Fac	ctory.
Ordor (	Guido Im	portant Notos						

#### Order Guide Important Notes

# Specification

- $1. \ \ \textit{Refer to pg.2-for Colour Consistency details}.$
- 2. Mounting kit is ordered separately. Please consult factory.
- ${\it 3. \ \ For components included, refer to Luminaire Construction section.}$
- 4. Custom lengths available by 1' increments.

#### Warranty Notes & Disclaimer

Malfunction and damage to product due to incompatible dimming system or misuse will not be covered under warranty. Consult MP Lighting for recommended drivers. If the fixture has an option to be installed with a dimming control system, consult a dimming system manufacturer with minimum load before installing. MP Lighting reserves the right, at its sole discretion, at any time and without notice, to make design changes to any of our products. Consult MP Lighting website for most updated documentation.

# **U08**

#### **UNDERWATER: CHLORINATED WATER & FRESHWATER**

In-grade | Submersed under water up to 10' (3m) depth.

• Underwater/Swimming Pool Certified

CSA - CLASS 3425 09 - Submersible

CSA - CLASS 3425 89 - Submersible - Certified to US Standards







$\mathbf{\nu}$	۵rt	$\sim$	rm	121	nce
	-11	v		ıaı	100

Wattage	Supply Voltage	Power Consumption Budget per fixture (including driver)	LED Output (Source)	Fixture Output (Delivered)
1W	12V	1.3W	110 lm	0.5-1.0 lm
2W	12V	2.6W	220 lm	2.0-3.4 lm

#### Application

Environment Dry / Damp / Wet/ Underwater Location approved. IP 68.

Mounting Recessed: Designed to be cast into earth, gravel, or concrete for submersed applications.

MK1 mounting kit (optional): Recommended for easy installation on vertical surfaces (e.g. stair risers, walls), and

downward-facing surfaces (e.g. ceilings, soffits). See "Mounting Options & Dimensions," or visit MK1

#### Electrical

Power Supplies Compatible with remote pool-certified power supplies

Control On/off control

# **Luminaire Construction**

LED Light Source W22H = CCT: 2200K, CRI (Ra): 90+, Colour Consistency: 3SDCM

W27H = CCT: 2700K, CRI (Ra): 90+, Colour Consistency: 2SDCM W30H = CCT: 3000K, CRI (Ra): 90+, Colour Consistency: 2SDCM W35H = CCT: 3500K, CRI (Ra): 90+, Colour Consistency: 2SDCM

Weight 1.8 lbs (0.816 kg). Typical stainless steel 316 Insert & Back Box only.

Material Fixture: Stainless steel (316) with tempered glass.

Supplied with Standard installation housing: Comes with a 304 stainless steel square back box, an brass/stainless steel 316

flange, an integral leveling device, a plastic cap, gel filled wire nuts, and silicone grease.

Wire lead: 15' (4572mm) or custom length

Warranty & LED Life 5 years limited warranty

Estimated useful life of LED is 50,000 hours.

## Ordered Separately

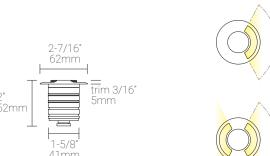
System Components Power supplies: remote power supply

Mounting kits: MK1

# **Mounting Options & Dimensions**

#### **LED Insert Dimensions**

Fixture



3D View: Double Aperture

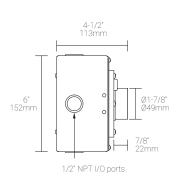




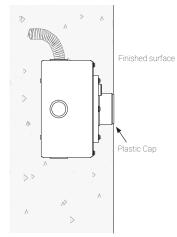
# In-ground Installation (shown with MP Lighting Back Box | Order Code: EBX-SQR1-CSS6)

Top View

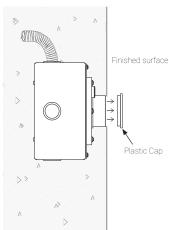
Box with Standard Flange



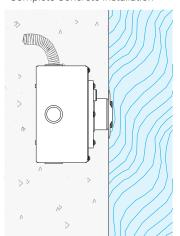
Box with Standard Flange: During Concrete Installation



Box with Standard Flange: Complete Concrete Installation



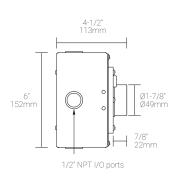
Box with Standard Flange: Complete Concrete Installation



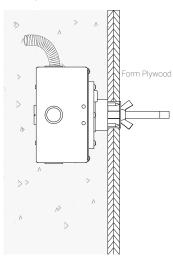
# Mounting Kits

# MK1: Ceiling, Wall, and Stair Riser Installation (shown with MP Lighting Back Box | Order Code: EBX-SQR1-CSS6)

Box with Standard Flange

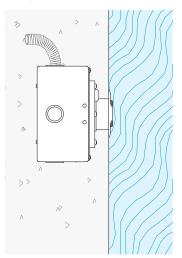


MK1 & Box with Standard Flange : During Installation



6" (152mm) threaded rod is supplied. Thread size: 3/8"-16

Fixture & Box with Standard Flange: Complete Installation



# Appendix

# Single Aperture



S6 stainless steel 316

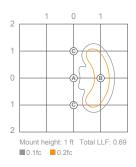
### **Double Aperture**



S6 stainless steel 316

# 1W, 3000K, 90+ CRI

# Isofootcandle Plot

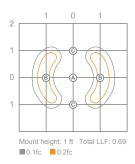


### Illuminance at a Distance

Location	Center Beam fc
А	0.1fc
В	0.22fc
С	0.07fc

Delivered Lumen: 0.5lm

### Isofootcandle Plot



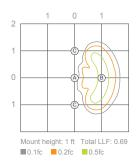
#### Illuminance at a Distance

Location	Center Beam fc
А	0.13fc
В	0.18fc
С	0.1fc

Delivered Lumen: 1 lm

# 2W, 3000K, 90+ CRI

### Isofootcandle Plot

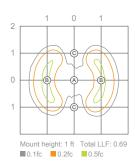


### Illuminance at a Distance

Location	Center Beam fc
А	0.13fc
В	0.4fc
С	0.1fc

Delivered Lumen: 2 lm

# Isofootcandle Plot



# Illuminance at a Distance

Location	Center Beam fc
А	0.21fc
В	0.3fc
С	0.15fc

Delivered Lumen: 3.4 lm