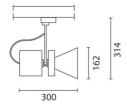
Design Renzo Piano

iGuzzini

Large body spotlight - warm white - DALI ballast - flood optic

Last information update: June 2018



### . . . .

#### Product code P269

#### Technical description

Adjustable spotlight with adapter for installation on mains electrified track for high output LED lamp with monochrome emission in a warm white (3000K) colour. DALI ballast. The luminaire is made of die-cast aluminium and thermoplastic material, allowing 360° rotation about the vertical axis and 90° tilting relative to the horizontal plane. The luminaire has mechanical aiming locks and graduated scales for both movements, operated using the same tool on two screws, one on the optic compartment and one on the adapter for the track. Spotlight equipped with accessory holding ring designed to contain a flat accessory. Another external component can also be applied, selected from directional flaps and an asymmetric screen. All external accessories rotate 360° about the spotlight longitudinal axis.

Installation On an electrified track

Dimension (mm) Ø162x314

Colour White (01) | Grey/Black (74)

Weight (Kg) 2.25

\_\_\_\_

#### Mounting three circuit track

# Wiring

The DALI components are housed in the luminaire.



Complies with EN60598-1 and pertinent regulations

### Product configuration: P269

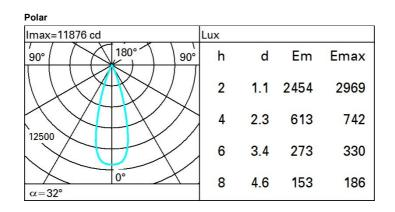
Product characteristics Total lighting output [Lm]: 3382 Total power [W]: 37.3 Luminous efficacy [Lm/W]: 90.7 Life Time: > 50,000h - L80 - B10 (Ta 25°C)

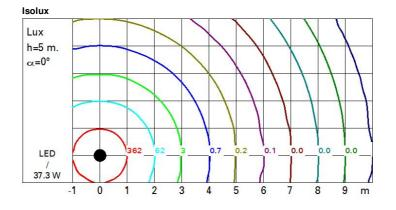
## Optical assembly Characteristics Type 1

Light Output Ratio (L.O.R.) [%]: 77 Lamp code: LED ZVEI Code: LED Nominal power [W]: 34 Nominal luminous [Lm]: 4400 Lamp maximum intensity [cd]: / Beam angle [°]: 32° Total luminous flux at or above an angle of 90  $^{\circ}$  [Lm]: 0 Emergency luminous flux [Lm]: / Voltage [V]: - Number of optical assemblies: 1

. Number of lamps for optical assembly: 1

Socket: / Ballast losses [W]: 3.3 Colour temperature [K]: 3000 CRI: 90 Wavelength [Nm]: / MacAdam Step: 2





## UGR diagram

Rifled	ct.:										
ceil/cav walls work pl. Room dim		0.70	0.70	0.50	0.50	0.30	0.70	0.70	0.50	0.50	0.30
		0.50	0.30 0.20	0.50 0.20	0.30 0.20	0.30	0.50 0.20	0.30 0.20	0.50	0.30	0.30
		x	У	crosswise					endwise		
2H	2H	1.4	1.9	1.6	2.1	2.3	1.4	1.9	1.6	2.1	2.3
	ЗH	1.4	1.8	1.7	2.1	2.4	1.3	1.8	1.6	2.0	2.3
	4H	1.4	1.8	1.7	2.1	2.4	1.3	1.7	1.6	2.0	2.3
	6H	1.4	1.8	1.7	2.1	2.4	1.2	1.6	1.6	1.9	2.2
	BH	1.4	1.7	1.7	2.1	2.4	1.2	1.6	1.6	1.9	2.2
	12H	1.3	1.7	1.7	2.0	2.4	1.2	1.5	1.5	1.8	2.2
4H	2H	1.3	1.7	1.6	2.0	2.3	1.4	1.8	1.7	2.1	2.4
	ЗH	1.4	1.7	1.7	2.1	2.4	1.4	1.8	1.8	2.1	2.5
	4H	1.4	1.7	1.8	2.1	2.5	1.4	1.7	1.8	2.1	2.5
	6H	1.4	1.7	1.8	2.1	2.5	1.4	1.6	1.8	2.0	2.5
	BH	1.4	1.7	1.8	2.1	2.5	1.3	1.6	1.8	2.0	2.4
	12H	1.4	1.6	1.8	2.0	2.5	1.3	1.5	1.8	2.0	2.4
вн	4H	1.3	1.6	1.8	2.0	2.4	1.4	1.7	1.8	2.1	2.5
	6H	1.4	1.6	1.8	2.0	2.5	1.4	1.6	1.9	2.0	2.5
	8H	1.4	1.5	1.8	2.0	2.5	1.4	1.5	1.8	2.0	2.5
	12H	1.3	1.5	1.8	1.9	2.5	1.3	1.5	1.8	2.0	2.5
12H	4H	1.3	1.5	1.8	2.0	2.4	1.4	1.6	1.8	2.0	2.5
	6H	1.3	1.5	1.8	2.0	2.5	1.3	1.5	1.8	2.0	2.5
	8H	1.3	1.5	1.8	2.0	2.5	1.3	1.5	1.8	1.9	2.5
Varia	tions wi	th the ol	bserver	osition	at spacir	ng:	020				
S =	1.0H	3.6 / -3.7					3.6 / -3.7				
	1.5H	6.0 / -4.8					6.0 / -4.8				