
| / []′,

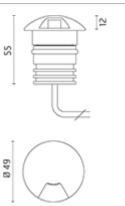
Product Sheet

Rho

Round luminaire for installation on wall, ceiling or ground - recessed. Configuration: turned aluminium body (EN AW-6060 alloy) with 15 micron anodizing for high resistance to corrosion. AISI 316L or aluminium cap, open frame and cover (see the catalogue pages for reference). Diffuser: polycarbonate or methacrylate transparent or sandblasted (see the catalogue pages for reference). Double layer coating for high resistance to corrosion: the aluminium components are painted with a double coat using powders which are compliant with QUALICOAT standards: a first layer of epoxy powder (with excellent chemical and mechanical resistance) and a second finishing layer of polyester powder (resistant to UV rays and atmospheric agents). The entire painting process of the aluminium fitting starts from components which have been sandblasted in advance to make the surface more porous and increase the adherence of the paint. Ares effects alkaline and acid washing to clean the surfaces completely, then rinses with demineralised water to remove any residue particles, subsequently a chemical conversion treatment is done to protect against rusting. Protection rating: IP67 In compliance with EN 60598-1 standards Class of insulation: III Installation: the luminaire is equipped with a piece of cable for an easy-to-make connection. In-ground version: the cable is integrated with an H20 STOP device. Rho is equipped with a dc/dc highly efficient resin-coated converter that removes electromagnetic interference and is protected against polarity reversal and sudden voltage peak. Outdoor use requires suitable flexible cables. Installation in solid surfaces requires a dedicated box for installation to be purchased separately, installation in panels is only possible with the version with springs. It is important to provide for the in-ground version a >200mm gravel layer or a drain system (for concrete surfaces) to ensure good drainage and to avoid water stagnation. Parallel wiring We recommend the use of a connection system with a protection degree greater than or equal to the protection degree of the luminaire.

Rho Power LED / 316L Stainless Steel Cover -One Emission





ARES s.r.l - Socio Unico v.le dell'Artigianato n.24 - 20881 Bernareggio - MB (Italy) www.aresill.net - flos.outdoor@flos.com

IP67 \\$ \$ € €

Available Colors for this Version

Static load: 500Kg walk over

(version with frame)

Static load: 2000Kg walk

over (version with cover)

Glass surface temperature

Pre-wired with approx

200mm of cable

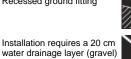
Light Flux, Placement



Warnings



Recessed ground fitting



Do not install in hollow areas

Protection against water ingress from the cable. (only for in-ground recessed versions)

Protection against impact. IK 06 - 1,00 joule (version with frame) IK 08 - 5,00 joule (version with cover)

Remote device required









Product Code Details



Light Source



WARM WHITE 3000K POWER LED 1,6W/12÷24Vdc Total power 2,3W LED Im 149 ÷ OUTPUT Im 11 CRI >80 Remote electronic power supply to be ordered



Accessories



Code: 169 Box for installation Ø 105 H 78 mm For in-ground installation or concrete wall



Code: 150 Supported n. of lamps: 1 Power supply dual function Vout 24Vdc: 8W/100÷240V lout 350mA: 6X1W/100÷240V IP20 CLASS II SELV EQ.



Code: 106 Supported n. of lamps: 1 Power supply dual function Vout 24Vdc: 8W/100÷240V Iout 350mA: 6X1W/100÷240V - IP65 CLASS II SELV EQ.



Code: 175 Supported n. of lamps: 4 Power supply 10W/110÷240V - 24Vdc IP67 CLASS II SELV.



Code: 155 Supported n. of lamps: 14 Power supply 50W/120÷240V - 24Vdc IP67 CLASS II SELV.



Code: 87 Supported n. of lamps: 4 Power supply 10W/110÷240V - 24Vdc IP20 CLASS II SELV.



Code: 147 Supported n. of lamps: 5 Power supply 20W/220÷240V - 24Vdc IP67 CLASS II SELV.



Code: 110 Supported n. of lamps: 29 Power supply 70W/220÷240V - 24Vdc IP67 CLASS II SELV EQ.