
507103

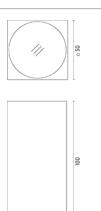
Product Sheet

Delta

Luminaire for installation on wall - surface mounted. Configuration: turned aluminium body (EN AW6060 alloy) and AISI 316L stainless steel fixing bracket. Glass diffuser: extra clear with silkscreen border, fixed to the body by a double-sided tape. Double layer coating for high resistance to corrosion: the aluminium components are painted with a double coat using powders that are compliant with QUALICOAT standards: a first layer of epoxy powder (with excellent chemical and mechanical resistance) and a second finishing layer of polyester powder (resistant to UV rays and atmospheric agents). The entire painting process of the aluminium fitting starts from components that have been sandblasted in advance to make the surface more porous and increase the adherence of the paint. Ares effects alkaline and acid washing to clean the surfaces completely, then rinses with demineralised water to remove any residue particles, subsequently a chemical conversion treatment is done to protect against rusting. Protection rating: IP65. In compliance with EN 60598-1 standards. Class of insulation: III. Installation: the luminaire is supplied with a dc/dc resin-coated convert that removes electromagnetic interference. The luminaire is protected against polarity reversal and sudden voltage peak. Parallel wiring required. We recommend the use of a connection system with a protection degree greater than or equal

Delta Power LED / Bidirectional - Narrow Beam 10°





Product Code Details



Light Source



WARM WHITE 3000K POWER LEDs 4,4W/24Vdc Total power 6,8W LED Im 2x182 ÷ OUTPUT Im 2x127 CRI>80 Remote electronic power supply to be ordered






ARES s.r.l - Socio Unico v.le dell'Artigianato n.24 - 20881 Bernareggio - MB (Italy) www.aresill.net - flos.outdoor@flos.com

IP65 ♥ � C €

Available Colors for this Version



Warnings





Pre-wired with approx 250mm of cable.

Remote device required

Light Flux, Placement



Protection against impact. IK 05 - 0,70 joule

ant Flux, Placemen

Accessories



Code: 87 Supported n. of lamps: 1 Power supply 10W/110÷240V - 24Vdc IP20 CLASS II SELV.



Code: 147 Supported n. of lamps: 2 Power supply 20W/220÷240V - 24Vdc IP67 CLASS II SELV.



Code: 110 Supported n. of lamps: 8 Power supply 70W/220÷240V - 24Vdc IP67 CLASS II SELV EQ.



Code: 175 Supported n. of lamps: 1 Power supply 10W/110÷240V - 24Vdc IP67 CLASS II SELV.



Code: 155 Supported n. of lamps: 5 Power supply 50W/120÷240V - 24Vdc IP67 CLASS II SELV.