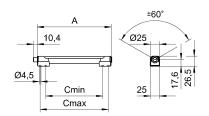
## Surface-mounted luminaire LINURA.edge **LEA 900/YEL/S**

114108000-00804412



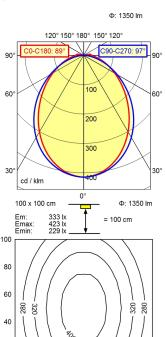


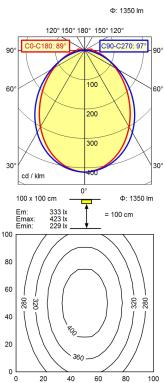


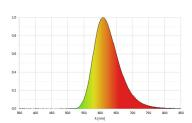
**Luminous efficiency** 

Light source cover









Light source LED Work equipment Without 22 - 26 V; DC **Connected load Power consumption** ca. 27 W Luminous flux approx. 1.350 lm

Light type/-color yellow; Yellow **Light distribution** Direct 89° / 97° Beam angle Glare control Screen System of protection IP 54 Class of protection

Technology Switchable: -Operation External

Housing Aluminium/plastic; Anodised, painted; Aluminium

coloured anodised Acrylic (PMMA); Satine

approx. 50 lm/W

Weight (net) ca. 0,6 kg

Mains lead Built-in plug; M12-A-5 mounted version Design

**Fastening** Bracket

**Dimension** A=1315mmCmin=1270mmCmax=1300mm

Minimum ambient temperature 5°C Maximum ambient temperature 40 °C

Decorative contrast side parts Natural silver anodised