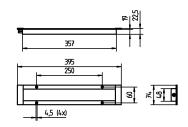
Recessed luminaire MACH LED PRO MUEL 2 S

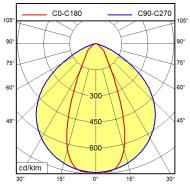
112571004-00085220

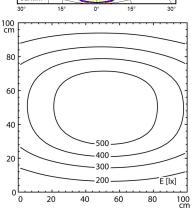


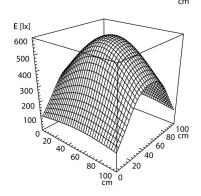












Light source LED Work equipment Without 20 - 28 V; DC **Connected load Power consumption** ca. 12 W Luminous flux approx. 820 lm Light type/-color Cold white Colour temperatur approx. 5.000 K Color rendering index CRI ≥ 80

Light distribution Direct; Symmetric

Beam angle30°Glare controlWithoutSystem of protectionIP 67Class of protectionIII

TechnologySwitchable; -OperationExternal

Housing Aluminium; Anodised; Silver metallic

Light source cover Borosilicate; Clear Weight (net) ca. 0,8 kg

Mains lead ca. 3 m; With free stranded wires

DesignIntegrated versionFasteningScrews

Installation dimensions ca. 374,5 mm; 50 mm; 19 mm

Maximum ambient temperature 40 °C

Special features Integrated version