
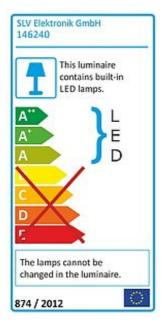


BEDSIDE left wall lamp

silvergrey, 3W LED, 4000K, with blue orientation LED

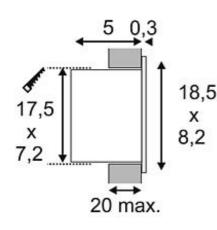






Article number	146240
Catalogue	BIG WHITE 2015, Page 476
Type of lamp	LED lamp
Lamp	Power LED 3W
Number of light sources	1
Lamp included	Yes
Installation length	17.5 cm
Installation width	7.2 cm
Installation depth	8.5 cm
Tilt range	90 Degree
Rotation range	350 Degree
Width	18.5 cm
Height	8.2 cm
Depth	5.3 cm
Net weight	0.719 kg
Gross weight	2.545 kg
Max. wattage	3 Watt
Protection class	III
Beam angle	110 Degree
Material	aluminium
Colour	silvergrey
Way of mounting	recessed wall mounting
Remark 1	Integrated blue LED light in closed position (switchable)
Remark 2	Including clamps for cavity wall fitting
Remark 3	Energy labels in your language are available in the Service Area sub point Download
Average lifespan	30000 Hours
Colour temperature	4000 Kelvin
Colour rendering index	80
Luminous flux	150 lm





Suitable for lamps from EEC	A
Suitable for lamps up to EEC	A++
Light distribution type 1	direct
Light distribution type 3	rotationally symmetric

Designed for space-saving recessed wall installation, the BEDSIDE LED reading light provides an innovative and user-friendly lighting concept. The elegant luminaire is made from silvergrey coated aluminum and offers professionally manufactured mechanic, along with modern LED technology. If needed, the lamp is unlocked by pressing the blue glowing switch and can be folded out. At the same time, the night light switches to the lamp head that surrounds the incorporated 3W Power LED. To operate the luminaire a suitable constant current driver providing 700mA is required. We strongly recommend our model 464200. This luminaire contains built-in LED lamps. EEK: A - A++. The lamps cannot be changed in the luminaire.