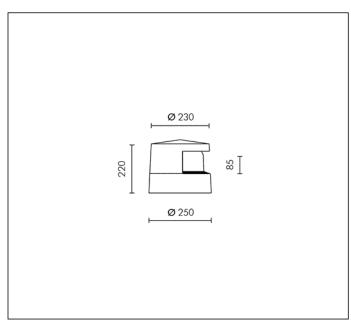
# SIMES

luce per l'architettura

### TECHNICAL DATA SHEET ART. S.5237N - REEF

Version is available on request





1 MODULES LED COB 4000K 3801Im CRI 90

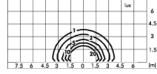
Rated luminaire luminous flux: 1149lm

Rated input power: 38W Luminaire efficacy: 30lm/W

Electronic ballast 220÷240V 0/50/60Hz







\* Photometric measured using WHITE LED 3000K









Fixture available with integral DALI driver on request with surcharge.

PRODUCT TYPE

Bollard fitting. IP rating IP 65

### **MATERIAL CHARACTERISTICS**

Aluminium die cast housing in EN AB-47100 (low copper content) with high resistance against corrosion. Stone wash surface treatment prior to painting process. A4 grade Stainless Steel screws with 2,5-3% molybdenum content which increases the resistance against corrosion. Pre treated Silicone Gaskets. Painting Process: 3 Step

1) Surface treatment with BONDERITE. A heavy metal free chemical surface treatment containing ceramic nano particles giving a cohesive, inorganic and highly dense protective coating. 2) PRE POLYMERIZATION a process of introducing an epoxy primer with excellent characteristics to the paint which also offers very high resistance to oxidation due to its Zinc content. 3) POLYMERIZATION a process with the application of polyester powder with high resistance against UV rays and harsh weather conditions. Resistance test protection for Marine applications for 1200h. Mechanical resistance IK 10

### LIGHTING PERFORMANCE

99.98% pure anodized aluminium double reflectors. Polycarbonate lens transparent with controlled downward light emission for avoiding any glare, UV-stabilised and vandalproof, Lamp fixed position, LOR -

### WIRING

Double cable entries with PG16 (Ø 10÷14 mm) cable glands. Isolation: CLASS II . Available colours: Aluminium grey (cod.14). Weight: 5.4 Kg Glow Wire test: 850°C Lamp included.

This luminaire contains built-in LED modules with energy class: A, A+, A++. In case of damage or malfunction please contact the manufacturer to receive additional instructions on how to replace and relative spare parts to order. The LED modules cannot be handled in the luminaire by the end user (Regulation UE 874/2012).

LED circuit boards are engineered accordingly to actual Lumen Maintenance regulation (LM80) and Technical Memorandum (TM21) where uniformity and quality of light is 50.000 hours referred to L70 B20 Ta 25°C.

Lifecycle refers to LED circuit boards only, all others components of the luminaire are excluded.

### **EMERGENCY VERSIONS**

The fittings operates both on AC ( 50/60Hz ) and DC ( 0Hz ) voltage.



# SIMES

# TECHNICAL DATA SHEET ART. S.5237N - REEF ACCESSORIES



#### S.3554 STAKE IN POLYPROPYLENE

Colour: black (code 09) Total length = 420 mm.

The 90 mm upper part must stay out of the ground level, according with the norms.

( not suitable for REEF bollard versions )

For temporary applications.

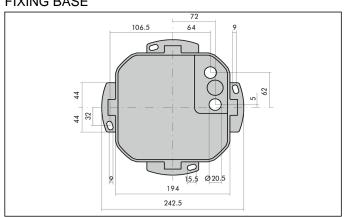


## S.5203 FLANGE FOR GROUND APPLICATION

Flange Ø 250mm h 225mm to be fixed in concrete with stainless steel screws for fixing in the ground. Footstall dimension can be calculated according to your country norms and ground properties.

## **Further information**

FIXING BASE



SIMES S.p.A. - Via G.Pastore 2/4 - 25040 - Corte Franca - BRESCIA (ITALY) - http://www.simes.com - e-mail: simes@simes.com

Export Sales: Tel. +39 0309860440 - Fax +39 0309860449 / Technical Dep.: Tel. +39 0309860450 - Fax +39 0309860459 / Lighting Design Dep.: Tel. +39 0309860425 - Fax +39 0309860429

