
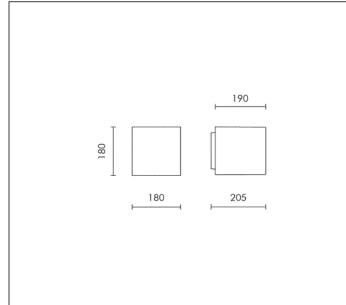
SIMES

luce per l'architettura

TECHNICAL DATA SHEET ART. S.5041 - LIFT SQUARE





HIT-TC CRI 35W G8,5 3300lm

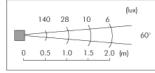
Rated luminaire luminous flux: 297lm

Rated input power: 44W

Luminaire efficacy: 7lm/W (LOR: 9%) Magnetic trasformer 230÷240V 50Hz















PRODUCT TYPE

Wall mounted luminaire. IP rating IP 65

MATERIAL CHARACTERISTICS

Aluminium die cast housing in EN AB-47100 (low copper content) with high resistance against corrosion. Stone wash surface treatment prior to painting process. A4 grade Stainless Steel screws with 2,5-3% molybdenum content which increases the resistance against corrosion. Silicone gaskets. Painting Process: 3 Step Process

1) Surface treatment with BONDERITE. A heavy metal free chemical surface treatment containing ceramic nano particles giving a cohesive, inorganic and highly dense protective coating. 2) PRE POLYMERIZATION a process of introducing an epoxy primer with excellent characteristics to the paint which also offers very high resistance to oxidation due to its Zinc content. 3) POLYMERIZATION a process with the application of polyester powder with high resistance against UV rays and harsh weather conditions. Resistance test protection for Marine applications for 1200h. Mechanical resistance IK 06

LIGHTING PERFORMANCE

99.98% pure aluminium reflectors (HIT). Reflector in polymers covered with 99.98% pure aluminium (LED). Luminaires come with toughened glass lenses already installed and are affixed to the aluminium cover. LOR 9%

INSTALLATION AND MAINTENANCE

A robust, die-cast aluminium cap is secured to the base with four AISI 316L stainless steel screws. Lamp holders are positioned on a steel base that is adjustable along different planes (versions HIT - QT - TC).

WIRING

Double cable entries with PG13,5 (Ø 6÷12 mm) cable glands. Isolation: CLASS I . Available colours: Aluminium grey (cod.14). Weight: 5.2 Kg Glow Wire test: 850°C Lamp included.

LIFT REGISTERED DESIGN

This luminaire is compatible with bulbs of the energy classes: A+. The luminaire is sold with a bulb of the energy class: A+ (Regulation UE 874/2012).

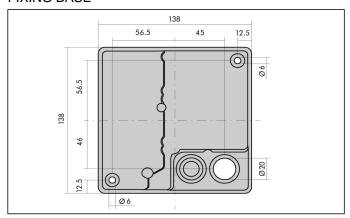




TECHNICAL DATA SHEET ART. S.5041 - LIFT SQUARE

Further information

FIXING BASE



SIMES S.p.A. - Via G.Pastore 2/4 - 25040 - Corte Franca - BRESCIA (ITALY) - http://www.simes.com - e-mail: simes@simes.com