

SOFT PLATE 9L + JUNCO 250 MM

Junco 250 mm 2700K **Mounting**

Power LED DC 700 mA 2,1W 182 lm 2700K CRI 90 Lamps description

Environment Indoor

Pre-wired product for serial connection to constant current. Recommended power supply: 60.8656. Notes

ELECTRICAL

Transformer availability Separate item Transformer mounting Remote Without **Emergency** Class III Insulation class

PHYSICAL

1200 Length (mm) Width (mm) 300

Soft Plate: 8,70 / Junco: 0,13 Weight (kg)

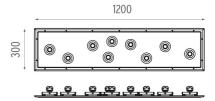




Soft Plate 9L + Junco 250 mm designed by FLOS Soft Architecture

Semi-recessed LED luminaire for indoor applications. Seamless integration in the architectural environment by Soft Architecture technology. Power supply not included.

SA.5203.5.120 Soft Plate White 08.8595.40A Junco 250 mm 2700K White 08.8595.06A Junco 250 mm 2700K Chrome 08.8595.AAA Junco Black 250 mm 2700K

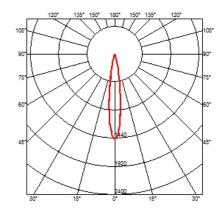


CERTIFICATIONS









info@flos.it www.flos.com



Soft Plate 9L + Junco 250 mm . Accessories

Power Supply





60.8656

Not dimmable continuous current power supply of 32W Not dimmable continuous current power supply of 32W, 350/500/700mA - 100/240V -

50/60Hz.

60.8533

Continuous current power supply of 25W

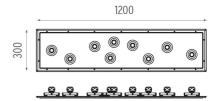
Continuous current power supply of 25W, 120-240V -50/60Hz with power current selected through adjustable 350/ 500/700mA I-10V switch or push dimming.



Soft Plate 9L + Junco 250 mm designed by FLOS Soft Architecture

Semi-recessed LED luminaire for indoor applications. Seamless integration in the architectural environment by Soft Architecture technology. Power supply not included.

SA.5203.5.120 Soft Plate White 08.8595.40A Junco 250 mm 2700K White 08.8595.06A Junco 250 mm 2700K Chrome 08.8595.AAA Junco 250 mm 2700K Black

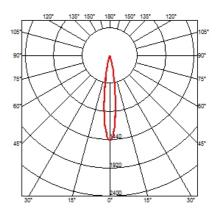


CERTIFICATIONS









info@flos.it www.flos.com