# **FLOS**

## KAP Ø105

Number of heads

Mounting Ceiling recessed

Lamps descriptionPhosphor LED 15,6W 1300 lm 3000K CRI 98Luminaire luminous fluxExtreme Cut-off. See reference number

**Environment** Indoor

**Notes** Conventional pre-installation frame and/or Fast&Perfect.

To be ordered separately.

### **OPTICAL**

Light controller descriptionReflectorAimingFixedLight distribution symmetrySymmetricBeam angle37°

### **ELECTRICAL**


Transformer availability Included
Transformer mounting Remote
Transformer type Electronic
Emergency Without
Insulation class Class II

### **PHYSICAL**

Cutout diameter (mm)130Diameter (mm)105Recessed depth (mm)195

Construction material Die-cast aluminum

Weight (kg) 0,83





Kap Ø105 designed by FLOS Architectural

Recessed luminaire with LED light source. Remote electronic transformer 220/240V included.

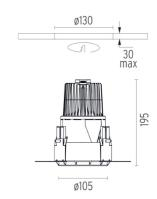
03.4407.BIC - 621lm White

03.4407.GLC - 631lm Gold

03.4407.BUC - 341lm Blue

03.4407.74C - 383lm Black

03.4407.CUC - 730lm Copper



# **CERTIFICATIONS**



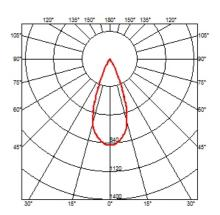












Flos.architectural@flos.com www.iios.com



## Kap Ø105. Accessories

### Mounting





**HOW TO ORDER** 





08.8420.00

Installation can for

concrete KAP ø105



designed by FLOS Architectural

Recessed luminaire with LED light source. Remote electronic transformer 220/240V included.



Installation frame No

08.8155.00







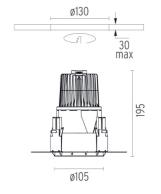
08.9101.00

Fast&Perfect tool ø153

08.9104.00

Installation frame No Trim





## **CERTIFICATIONS**



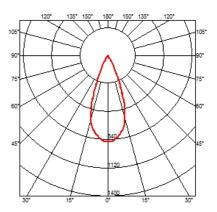














# Kap Ø105. Lamps

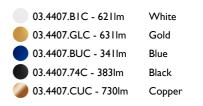


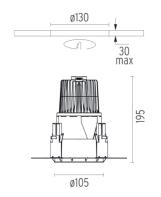
Phosphor LED
Lamp category:
LED
Lamp type:
Phosphor LED



Kap Ø105 designed by FLOS Architectural

Recessed luminaire with LED light source. Remote electronic transformer 220/240V included.





## **CERTIFICATIONS**













