

#### **EASY KAP Ø80 FIXED OPTIC FLOOD**

Number of heads

Mounting Ceiling recessed

Lamps description LED Array DC 500 mA 9,2W 810 lm 3000K CRI 90

**Luminaire luminous flux** Extreme Cut-off. See reference number

**Environment** Indoor

**Notes** Diffusing lens included

#### **OPTICAL**

Aiming Fixed
Light distribution symmetry Symmetric
Beam angle 50°

#### **ELECTRICAL**

Transformer availability Separate item
Transformer mounting Remote

Transformer type Electronic, Electronic dimmable, Electronic dimmable

I-10V, Electronic dimmable dali


Emergency Without Insulation class Class III

### **PHYSICAL**

Cutout diameter (mm) 75
Diameter (mm) 80
Recessed depth (mm) 91

Construction material Die-cast aluminum

Weight (kg) 0,24

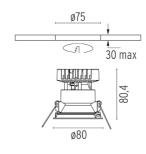




Easy Kap Ø80 Fixed Optic Flood designed by FLOS Architectural

Recessed luminaire with LED light source. Power supply not included. Installation frame not necessary.

03.4297.GL - 642lm Gold
03.4297.BI - 669lm White
03.4297.BU - 589lm Blue
03.4297.74 - 582lm Black
03.4297.CU - 631lm Copper



## **CERTIFICATIONS**













Flos.architectural@flos.com www.flos.com



# Easy Kap Ø80 Fixed Optic Flood . Accessories

#### **Power Supply**











Easy Kap Ø80 Fixed Optic Flood designed by FLOS Architectural

Recessed luminaire with LED light source. Power supply not included. Installation frame not necessary.

03.4297.GL - 642lm	Gold
03.4297.BI - 669lm	White
03.4297.BU - 589lm	Blue
03.4297.74 - 582lm	Black
03.4297.CU - 631lm	Copper



#### **Constant Current Power** Supply for LED. 32W

Continuous current power supply of 32W, 230/240V - 50/60Hz with power current selected through adjustable 350/500/700 mA switch by trailing and leading edge dimming or push dimming.

Maximum lenght of 1.5 mm2 secundary conductor (m): 10

Maximum lenght of 2.5 mm2 secundary conductor (m): 15

# **Constant Current Power** Supply for LED. 25W

60.8533

Continuous current power supply of 25W, 120-240V - 50/60Hz with power current selected through adjustable 350/500/700mA 1-10V switch or push dimming.

Maximum lenght of 1.5 mm2 secundary conductor (m): 10

Maximum lenght of 2.5 mm2 secundary conductor (m): 15



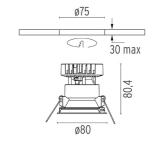
60.8847

Continuous current power supply of 10-20W, 110/240V - 50/60Hz with power current selected through adjustable 250/350/400/450/500/ 550/600/700 mA Dali switch. (Johnny 120 with accessories max 450 mA)

Maximum lenght of 2.5 mm2 secundary conductor (m): 15



Maximum lenght of 1.5 mm2 secundary conductor (m): 10



# 60.8880

# **Constant Current Power** Supply for LED. 6W-100/14W-240V Continuous current power supply of 6W, 100V / 14W, 240V - 50/60Hz with 500 mA

Maximum lenght of 1.5 mm2 secundary conductor (m): 50

Maximum lenght of 2.5 mm2 secundary conductor (m): 50

# **CERTIFICATIONS**











Flos.architectural@flos.com www.flos.com



# Easy Kap Ø80 Fixed Optic Flood . Lamps



**LED Array** 

Lamp category:

LED

Socket:

Special base

Lamp type:

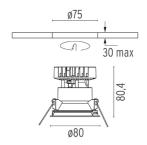
LED Array



Easy Kap Ø80 Fixed Optic Flood designed by FLOS Architectural

Recessed luminaire with LED light source. Power supply not included. Installation frame not necessary.

03.4297.GL - 642lm Gold
03.4297.BI - 669lm White
03.4297.BU - 589lm Blue
03.4297.74 - 582lm Black
03.4297.CU - 631lm Copper



# **CERTIFICATIONS**











IP 54

Flos.architectural@flos.com www.flos.com