

JOHNNY 120 ROUND IL HIGH PERFORMANCE - RECESSED UNIVERSAL FRAME

Number of heads

Mounting Ceiling recessed

Lamps description LED Array DC 500 mA 18W 1770 lm 2700K CRI 90

Environment Indoor

Notes Unique reference for Trim or No Trim recessed installation.

Includes optional white and black frames to complete Trim finishing.

OPTICAL

Aiming Adjustable
Light distribution symmetry Symmetric
Beam angle 16° Spot

ELECTRICAL


Transformer availability Separate item
Transformer mounting Remote

Transformer type Electronic, Electronic dimmable, Electronic dimmable

I-10V, Electronic dimmable dali

Emergency Without Insulation class III

PHYSICAL



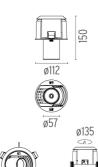


Johnny 120 Round IL High Performance – Recessed Universal Frame designed by FLOS Architectural

Recessed luminaire with LED light source. Power supply not included. One driver is needed per each light source.

03.0801.14 - Light Source - 1636lm Black
08.0505.00 - Box Black

03.0801.40 - Light Source - 1636lm White 08.0555.00 - Box White







CERTIFICATIONS















Flos.architectural@flos.com www.flos.com



Johnny 120 Round 1L High Performance - Recessed Universal Frame . Accessories

Optical







08.8429.00

Screening Crosspiece

08.8431.00 Elliptical Lens 08.8432.00

Flood Lens





08.8428.00

Honeycomb

08.0526.00

Snoot Shielding Cone



Johnny 120 Round IL High Performance – Recessed Universal Frame designed by FLOS Architectural

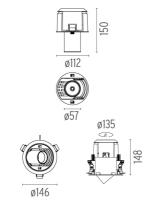
Recessed luminaire with LED light source. Power supply not included. One driver is needed per each light source.

03.0801.14 - Light Source - 1636lm Black

08.0505.00 - Box Black

03.0801.40 - Light Source - 1636lm White

08.0555.00 - Box White



CERTIFICATIONS















Flos.architectural@flos.com www.flos.com



Johnny 120 Round IL High Performance - Recessed Universal Frame . Accessories

Power Supply









60.8536

Constant Current Power Supply for LED. 13-20W

Continuous current power supply of 13-20W, 110/240V - 50/60Hz with power current selected through adjustable 250/350/400/450/ 500/550/600/700mA 1-10V switch or push dimming. (Johnny 120 with accessories max 450 mA)

Maximum lenght of 1.5 mm2 secundary conductor (m): 10

Maximum lenght of 2.5 mm2 secundary conductor (m): 15 60.8847

Constant Current Power Supply for LED. 10-20W

Continuous current power supply of 10-20W, 110/240V - 50/60Hz with power current selected through adjustable 250/350/400/450/500/ 550/600/700 mA Dali switch. (Johnny 120 with accessories max 450 mA)

Maximum lenght of 1.5 mm2 secundary conductor (m): 10

Maximum lenght of 2.5 mm2 secundary conductor (m): 15

60.9073

Continuous current power supply of 13-42W (Johnny 120 with accessories max 450 mA)

Continuous current power supply of 13-42W, 220/240V - 50/60Hz with power current selected through adjustable 300/ 350/400/450/500/550/600/650/700/ 750/800/850/900/950/1000/1050

Maximum lenght of 1.5 mm2 secundary conductor (m): 10

Maximum lenght of 2.5 mm2 secundary conductor (m): 15

Johnny 120 Round 1L High Performance – Recessed Universal Frame designed by FLOS Architectural

Recessed luminaire with LED light source. Power supply not included. One driver is needed per each light source.

03.0801.14 - Light Source - 1636lm Black

08.0505.00 - Box Black

03.0801.40 - Light Source - 1636lm White

08.0555.00 - Box White















60.9268

Constant Current Power Supply for LED. 18W (Johnny 120 with accessories max 450 mA)

Continuous current power supply of 18W, 220/240V - 50/60Hz with 450 mA supply voltage push dimming.

Maximum lenght of 1.5 mm2 secundary conductor (m): 15

Maximum lenght of 2.5 mm2 secundary conductor (m): 15

60.8650

Constant Current Power Supply for LED. 20W / 500 mA (Johnny I 20 without accessories)

Non dimmable continuous current power supply 220/240V - 50/60Hz. (110V = 12W)

Maximum lenght of 1.5 mm2 secundary conductor (m): 50

Maximum lenght of 2.5 mm2 secundary conductor (m): 50

60.8534

Constant Current Power Supply for LED. 32W (Johnny 120 without accessories) Continuous current power supply of 32W, 230/240V - 50/60Hz

with power current selected through adjustable 350/500/700 mA switch by trailing and leading edge dimming or push dimming.

Maximum lenght of 1.5 mm2 secundary conductor (m): 10

Maximum lenght of 2.5 mm2 secundary conductor (m): 15

CERTIFICATIONS















Flos.architectural@flos.com www.flos.com



Johnny 120 Round 1L High Performance - Recessed Universal Frame . Lamps



LED Array

Lamp category:

LED

Socket:

Special base

Lamp type:

LED Array



Johnny 120 Round IL High Performance – Recessed Universal Frame designed by FLOS Architectural

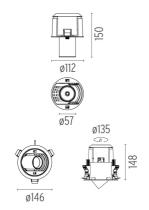
Recessed luminaire with LED light source. Power supply not included. One driver is needed per each light source.

03.0801.14 - Light Source - 1636lm Black

08.0505.00 - Box Black

03.0801.40 - Light Source - 1636lm White

08.0555.00 - Box White



CERTIFICATIONS















Flos.architectural@flos.com www.flos.com