
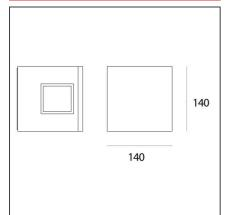


Effetto 14 Square 1 large beam Rust



IP65 🗖 🚳 🕅

TECHNICAL DRAWINGS



DESIGN BY

Ernesto Gismondi

DESCRIPTION

Light fixture with 1 light beam using monochromatic LED light source caracterized by warm colour temperature (3000K) together with a light-diffusing lens which optimize the optical performance of the beam and establish its width. Designed to create geometric lights of scenic effect, it has 1 narrow beam of 90°. Wall installation. Composed by lighting cap unit and terminal board fixed together by means of locking dowels. Cap in die-cast EN AB-47100 aluminium. Terminal board in reinforced polymer. Watertight gasket in silicone rubber. Locking dowels used outside the fixture in AISI 316 stainless steel. PMMA lens siliconed flush with the cap to obtain the beam angle opening.

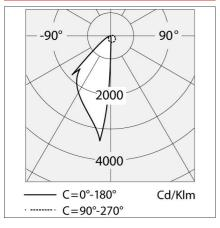
Article Code:	T42021LW10	Material:	Aluminum,
Colour:	Rust		composite
Installation:	Wall		technopolymer,
Environment:	Outdoor		methacrylate
		Series:	Outdoor
		Area contract:	Urban, Outdoor
			Residential
		Emission:	Indirect
DIMENSIONS			
Length:	cm 14	Impact Resistance:	IK10
Width:	cm 14	Glow Wire Test:	650
Height:	cm 14		
INCLUDED SOURCE	S		
Category:	LED	Color temperature (K):	3000K
Number:	1	Color Tolerance:	4SDCM
Watt:	4,5W	CRI:	80 typ
Delivered lumens output (lm):178lm		Efficacy:	85lm/W
Туре:	0	Service Life:	L70(14K)>81600
Class:	А		
LUMINAIRE			
Power Supply:	Electronic Integra	ated Delivered lumens output (lm): 54,5lm	
Watt:	4,5W	CCT:	3000K
Voltage:	220V-240V	Efficiency:	100%
		Efficacy:	11.85lm/W
		CRI:	80
Notes			

Wiring to be carried out inside the terminal board by piercing an IP65 membrane grommet suitable for cables with a diameter of 6-13 mm. Painted die-cast aluminium with 3-stage outdoor treatment: nanotechnologies, antioxidant primer, polyester paint. Effective power 2,7W.



PRODUCT CODE: T42021LW10

LIGHT DISTRIBUTION



We reserve the right to change our product specifications. Please visit www.artemide.com for the latest product information