## Artemide

### PRODUCT DATA SHEET

#### Felsina parete dual emission HIE 150W



#### **DESIGN BY:**

Ernesto Gismondi 1994

#### MATERIALS:

Die-cast aluminium, anodized aluminium, tempered glass

#### **DESCRIPTION:**

Light fixture with direct emission and adjustable projector unit with dual emission. Materials: lamp unit in painted die-cast EN-AB 46100 aluminium; reflector in bright anodized aluminium; moulded prismatic diffuser in sodium-calcium tempered glass; AISI 316 stainless steel screws and silicone seal gaskets. Painting is obtained with 3-stage outdoor treatment: nanotechnologies, antioxidant primer, polyester paint.

#### Light emission





Direct and Direct/Indirect



#### **TECHNICAL DATA SHEET**

#### Features

Product name: Felsina parete dual emission HIE

150W

**Article Code:** T001600 + T002700

Colour: Antigua grey

Material: Die-cast aluminium, anodized

aluminium, tempered glass

Support: Wall

 Support colour:
 Antigua grey

 Series:
 Outdoor

 Environment:
 Outdoor

#### **OPTICS**

Emission: Direct and Direct/Indirect

#### **DIMENSIONS**

 Length:
 (cm) 51.3

 Width:
 (cm) 27

 Height:
 (cm) 21

Cutout shape:

#### LAMPS NOT INCLUDED

 Category:
 HQI

 Number:
 1

 Lbs:
 Hie

 Watt:
 150

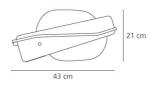
 Socket:
 E27

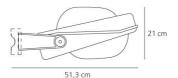
 Type:
 Mcs

 Colour Rendering:
 1b

 Colour temperature (K):
 3000

#### **Dimensions**





#### LAMP

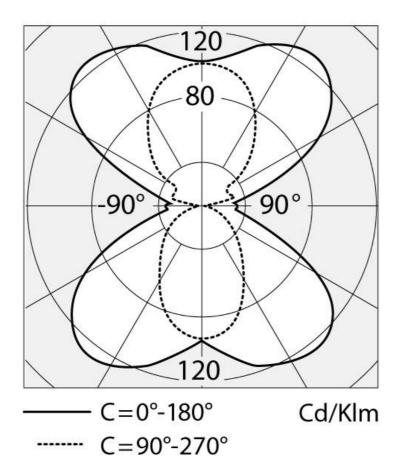


#### **ELECTRICAL**

Voltage: 220-240V



**DIAGRAMS** 




Polar curve

H m	<b>Ø C0</b> m	<b>Ø C90</b> m	<b>E</b> lux
0,5	2,38	0,81	5261
1,0	4,76	1,62	1315
1,5	7,14	2,43	585
2,0	9,52	3,24	329
2,5	11,89	4,05	210
3,0	14,27	4,86	146
		0.1	<b>67.</b> 20.

 $0 = 67^{\circ} \times 39^{\circ}$ 

# **Artemide**



Light beam